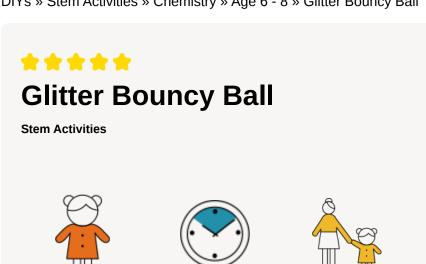
DIYs » Stem Activities » Chemistry » Age 6 - 8 » Glitter Bouncy Ball



Less than 30 minutes

Grownup needed




No child can resist something that sparkles and bounces! With simple materials and steps, you can create your very own unique bouncy ball. Enjoy the making process!

Materials Needed


Ages: 6-8

Plate Borax Water Mixing stick Measuring spoons Dropper Clear glue

Glitter



Step 1



Pour three tablespoons of clear glue onto the plate.

Step 2



