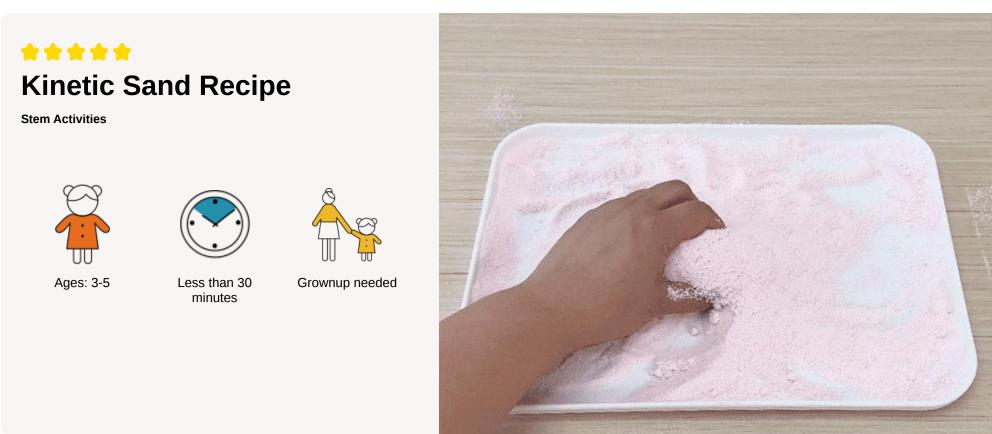
DIYs » Stem Activities » Chemistry » Age 3 - 5 » Kinetic Sand Recipe



Want to know how to make safe and eco-friendly kinetic sand? Using just 4 common household ingredients including salt and cornflour, you can create soft, mouldable sand that provides hours of sensory play.

### **Materials Needed**

Glass bowl Measuring cup Tablespoon Spoon Cornflour Salt Food colouring Baby oil (or cooking oil) Laundry detergent Plate



## **Step-by-step tutorial**

# Step 1

Add 1 cup of cornflour and 3 cups of salt to the bowl.




#### Step 2

Mix the cornflour and salt thoroughly with a spoon.





Add 2 tablespoons of baby oil and 4 tablespoons of laundry detergent to the mixed ingredients.




### Step 4

Add drops of food colouring and mix the contents thoroughly with a spoon. Your kinetic sand is now basically ready. Note that if the sand feels too dry, you can adjust by adding another tablespoon of laundry detergent.







Pour the finished kinetic sand onto the plate.





Time to play!

