

NIVe Black Harris Hards Oak seeds Ass O. F. Januaria



Help children maintain a proper pencil grip with just a rubber band! This simple trick helps beginning writers develop correct pencil-holding posture.

Materials Needed


Letter tracing paper
Pencil
Rubber band



Step-by-step tutorial


Step 1

Place the rubber band between your thumb and index finger.



Step 2

Thread the pencil through the rubber band and hold it as shown.



Step 3

Practice writing with this grip assistance tool!



Note:

This simple yet effective method can significantly improve a child's handwriting development by promoting proper pencil grip. The rubber band provides tactile feedback and helps maintain correct finger positioning while writing.

